
# Carmarthenshire County Council

# Second year progress report on the Corporate Strategy for 2015-2020

Including our Summary Annual Report 2016/17

**OCTOBER 2017** 





EICH CYNGOR arleinamdani

www.sirgar.llyw.cymru

YOUR COUNCIL doitonline www.carmarthenshire.gov.wales

Page 1 of 33

# **Contents**

Introduction	2
Progress at a Glance	4
Making Better Use of Resources	6
Building a Better Council	8
People in Carmarthenshire are healthier	10
People in Carmarthenshire fulfill their learning potential	12
People who live, work and visit Carmarthenshire are safe and feel safer	14
Carmarthenshire's communities and environment are sustainable	16
Carmarthenshire has a stronger and more prosperous economy	18
You Said, We Did	20
Appendices	21

If you require this document in large print, audio tape or Braille, please contact 01267 224486

# Introduction

When we signed up with our partners to the Integrated Community Strategy for Carmarthenshire, the Council aligned its internal plans to maximize its contribution to the agreement. The vision is for a Carmarthenshire that enables people to live healthy and fulfilled lives by working together to build strong, bilingual and sustainable communities.

In September 2015, we renewed our Corporate Strategy which set out the Council's strategic priorities and aspirations in support of the vision for Carmarthenshire. This Strategy identified key areas of focus and set out the key outcome measures by which the Council would judge its success. This document provides the second annual report on the progress made.

For the last five years the Council has published an Annual Report that details our progress against all of the outcomes and goals set out in the Integrated Community Strategy. The full Annual Report is a detailed and lengthy document, however this document provides a summary.





Carmarthenshire County Council's **Corporate Strategy 2015 - 2020 More Information - Annual Report 2016/17** 

# **Progress at a Glance**

When we published the Corporate Strategy 2015-20 we set out the following outcome measures to judge our progress:-

**Outcome Measures Progress** Outcome

#### Making Better Use of Resources



Improved public satisfaction levels with the services provided by the Council



Increased on line activity to address public queries and transactions







#### **Building a Better Council**



- (C) Increasing public communication, consultation and engagement
- Improved staff satisfaction levels (IiP March '17 Survey)
- Reduced staff sickness absence levels







#### Healthier



- Reduction in referrals to adult and children's social services
- Increased availability of rented and affordable homes
- Increased use of leisure facilities









- Improved educational attainment
- Improved school attendance rates (primary schools)
- Improved school attendance rates (secondary schools)
- Reduced number of young people Not in Education, Employment or Training
- Improved condition of schools









#### **Outcome Measures**

Safe



Appropriate support provided to children, young people and families as required





Reduction in road casualties





Reduction in total recorded crime



Reduction in anti-social behaviour



#### **Environment**



Increased rates of recycling

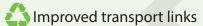




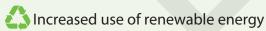


Improved digital access











#### **Economy**









Reduction in working age population in receipt of out of work benefits



Increased economic activity and productivity

To let the public know how well we are performing this report also includes the National Survey for Wales results that are available by local authority area breakdown and the Councils results compared to the national set of measures used by all Councils in Wales. See Appendix A+B

The results, explanations and comparisons are dealt with in detail in the full version of this plan.

# Outcome A: Making Better Use of Resources...

The Council is facing a period of significant and continued budget cuts and it is more important than ever to ensure that we are making the best use of resources. We will ensure that the organisation is working as efficiently as possible in order to protect and maintain front line services where possible.

However, it may not be possible for us to continue doing some of the things we have done in the past and we will work with our communities and stakeholders to find new ways of addressing need where appropriate.

Our aim is to 'Deliver Transformational Technology to Improve Council Service Delivery' and we have ensured an online transactional service was implemented as part of the Green Garden Waste Service launched in March 2017.



# Sign up for GARDEN WASTE collections

With more of our services being accessed online we have launched a new garden waste collection service

and this can be easily applied for directly on line at

www.carmarthenshire.gov.wales/Gardenwaste. Those who sign up to the scheme will be provided with a 240 litre wheeled bin which will be emptied fortnightly between April and November.

If you pay in full when you sign up you will receive a 15% discount and pay £40.80 or you can pay in instalments by Direct Debit, this will cost a total of £48. Compost bins are also available to buy for only £12, including delivery and can be ordered *directly online*.



#### **Services Provided**



Levies - £9m / 2%

Central - £20m / 4%

Cultural, Environmental & Planning

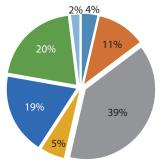
- £62m / 11%

Education & Children

- £208m / 39%

Highways, Roads & Transport -£32m / 6%

Housing - £101m / 19%



#### **Sources of Funding**

Specific Grants - £94m / 17%

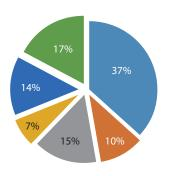
Revenue Support Grant -£192m / 36%

Non-Domestic Rates - £60m / 11%

Council Tax - £82m / 15%

Housing Rents - £38m / 7%

Fees, Charges and Other Income - £75m / 14%



# **Progress During 2016/17**

We made £12.9 Million savings in 2016/17 whilst directing more resources to front line services, despite the pressures on Council Budgets as a whole. In the Annual Audit Letter dated 19th December 2016, the Wales Audit office stated that:

'The Council, in collaboration with partners and despite increasing pressure on budgets, is continuing to improve performance across its priority areas and has complied with the Local Government Measure 2009'





We have established a 'Transform, Innovate and Change' programme which was established in response to the severest of financial challenges, set against a backdrop of rising public expectations, increasing Service demands and 'getting better at what we do for less'. The TIC team helped support 17 projects and reviews over the course of the last year, some of which were new projects while others were on-going projects from previous years. The programme aims to support the delivery of the Council's Corporate Strategy by 'Improving its use and management of resources to deliver more efficient and effective Services'.

#### **Expected Outcomes** (as identified in Corporate Strategy)

16% increase of on-line payments



1.3 million

Visitors to our Website





We have continued to reduce the organisational 'running costs'

16/17 **£12.9M savings** 

And

**65%** of our national measures improved

# **Public satisfaction**

**51%** of residents feel that the Council provides high quality services

National Survey of Wales



8th highest in Wales

There has been an overall fall throughout Wales over the last two years, and our result has fallen from 58% in 2014/15 and 6th place. However, above the Wales average.



More Information - Annual Report 2017/18

# Outcome B: Building a Better Council...

The Council has always worked towards building a better Carmarthenshire and has a proven track record of delivery. The introduction of the Well-being of Future Generations Act (Wales) 2015 will build on this. The Act seeks to ensure that we take the needs of future generations into account in everything we do and is designed to improve the economic, social and environmental well-being of Wales.

# Twenty Carmarthenshire County Councillors have stepped down after almost 300 years of service between them

Twenty former county councillors retired at the election in June 2017 and they were recognised for their work at an event held in Ffwrnes Theatre the week before polling day.



One was a leader, two were deputy leaders, five were former executive board members and five were the chairs of **the** council.

# **Progress during 2016/17**

Wales Audit in their Annual Improvement Report for 2016/17 found that we are 'meeting our statutory requirements in relation to continuous improvement'



- © During 16/17 we adapted to the requirements of the Well-being of Future Generations Act
  - We published the Council's Well-being Objectives by the 31st March 2017
  - We established a Public Service Board (PSB)that brings together public service's Carmarthenshire
  - On behalf of the PSB we conducted a Well-being Assessment which consulted with 2,500+ residents
- As part of our Key Improvement Objective Priority for 2016/17 the Council's Constitutional Review Working Group (CRWG) reviewed the content on the Council's website in respect of public questions, to improve the information provided to the public. The CRWG felt it was clear, that when a matter of public interest was included on a Scrutiny agenda, the public were fully aware of how to participate and submit questions for inclusion on the agenda
- The Councils Welsh Language Strategy was approved
- © Electoral Services conducted a General Election and the EU referendum
- The Department of Communities surveyed their staff, 622 responded (37% of total staff) and 88% indicated overall job satisfaction

#### **Expected Outcomes** (as identified in Corporate Strategy)

Increased public communication, consultation and engagement

#### **Consultation has doubled**

Over 26,000 completed survey returns received by the Council on various consultations undertaken



# Staff sickness has increased from 10.1 days to 10.8 days per year

Main cause of sickness is stress, mental health and fatigue



## **Improved Staff Satisfaction Levels**

85% staff said their job was interesting and uses my skills and capabilities

- March 17- IiP survey 403 responses





More Information - Annual Report 2017/18

# **Outcome C: People in Carmarthenshire are healthier**

Our way of life is changing. People are living longer with a higher quality of life but our care needs are becoming more complex. The challenge now facing us is to prevent ill-health in the first place.



Helen (not her real name) and her family have recently moved in to one of the first homes bought by Carmarthenshire County Council under the Affordable Homes Commitment.

She, her partner and her three children, moved to a three-bedroom mid-terraced family home in Carmarthen Town, a home that she describes as 'perfect' for her family's needs.

"We came from a two-bedroom home in West Carmarthen which wasn't ideal as our daughter had to share our bedroom. Now, she has a room of her own next door to her brothers."

"We were shown this home and we loved it – it was perfect for us. We had the keys a week later, we couldn't believe how quick it happened."

"We're settling in well. The house is lovely, and we haven't had to decorate anything. We're really pleased."

Increasing the availability of rented and affordable homes to support the needs of local people by implementing our affordable homes delivery plan was a Key Improvement Objective Priority of the Council in 2016/17

Over the last year we have been preparing for the implementation of the Social Services and Well-being Act, raising awareness amongst staff and partners and realigning our services to respond to the new requirements. The Act has provided us with the opportunity to develop services which promote wellbeing and independence and build on people's strengths and abilities which can significantly improve outcomes for those who use our services.

# **Progress during 2016/17**

Our service transformation over the last year has demonstrated improved performance in key local and national target areas.

- Improved unscheduled care performance in relation to Delayed Transfer of Care
- Reduced commissioning of domiciliary care and support from 1110 to 1020
- Reduced admissions to long term residential care from 1000 to 992
- Number of adult Assessments completed = 3906 Number of carers Assessments completed = 384
- We have developed a new Information Advice & Assistance service
- There is also a strong relationship between the quality of housing and ill health. We have invested over £200m in improving and modernising our tenants homes through the Carmarthenshire Homes Standard
- We have also focused on improving the numbers of affordable homes for rent and to buy across the county as well as increasing the number of empty properties that have been brought back into use. We have developed an Affordable Housing Delivery Plan 2016-21 after extensive consultation with the public
- CBA Associates were commissioned in October 2016 to carry out the rural housing needs surveys over the next few years. The commission was the result of a formal tendering process

#### **Outcomes** (as identified in Corporate Strategy)

The expected Outcome is a reduction in referrals to adult and children's social services

\*24% Increase



+173

Additional
Affordable homes



Increase use of leisure facilities



1.5M attendances at Leisure Facilities

\*Both Adult and Children's Social Services have seen an increase in referrals this year, this is due to an increase in awareness raising across agencies including training in schools, together with the publicity following implementation of Social Services and Well-being (Wales) Act

More Information - Annual Report 2017/18

# Outcome: People in Carmarthenshire fulfil their learning potential...

We all want our children and young people to have the best possible start in life by supporting them to gain the skills and knowledge they need to lead happy, healthy, fulfilling lives. We want to improve outcomes for all ages through lifelong learning.



#### **PUPILS CELEBRATE THE COUNTY'S BEST EVER GCSE RESULTS**

The overall performance of students achieving the headline Level 2 Inclusive indicator, which requires at least five GSCE passes at grade A\* to C, including mathematics and either English or Welsh First Language, passed the 65% mark for the very first time (65.1%). When we consider that performance against this indicator in 2012 was 51% it is obvious that outcomes for learners have been transformed. This is Carmarthenshire's best ever result and the fifth year in succession that results have improved whilst it is also the third consecutive year in which Carmarthenshire's learners have achieved their best ever results at GCSE. We also closed the gap in attainment for pupils entitled to free school meals from 31.6% to 41.5%.

At 'A' Level our traditionally strong performance has been sustained. It has been particularly pleasing to see the number and proportion of students gaining the highest grades of A\* and A to E increase significantly this year to 99.5% from 98.1% the previous year, which is the **best result in Wales.** 

# **Progress During 2016/17**

- During 2015/16 academic year **89%** of **Key Stage 2** pupils and **86.3%** of **Key Stage 3** pupils achieved the Core subject indicator which represents the Local Authority's best result to date and continues our ongoing upward trend
- Our **Modernising Education Programme** continued apace, with major school development projects completed at Ysgol Bro Dinefwr, Ysgol Maes y Gwendraeth, Ysgol Carreg Hirfaen, and Bryngwyn School, with thousands of children benefiting
- A **Vulnerability Assessment Profile**, which ensures early identification of all young people who may become NEET, is now being used in all secondary school settings to identify young people who can benefit from targeted support via the Cynnydd European Social Fund project and approximately 100 young people have received support.
- The Regional Learning & Skills Partnership (RLSP) have launched the **Regional Employment & Skills Plan** where we aim to transform future economic success through the delivery of key transformational projects, including the City Deal through improving educational attainment and increasing skills in line with the projects

#### **Expected Outcomes** (as identified in Corporate Strategy)



achieved 5 GCSE at grade A\* to C

including Welsh first language or English and Mathematics

Improved from 61.1% previous year

94.8%



94.5%

Attendance at **Secondary Schools** (**improved** from 94.2% previously)

2.1% year 11 pupils &

2.0% year 13 pupils

Not in Education, Employment or Training (NEET)

(Previous year Yr 11 – 3.5% Yr 13 – 2.8%)



57%
of schools building condition is
graded 'good' or
'satisfactory'

Improved from 56% previous year



More Information - Annual Report 2017/18

# Outcome: People who live, work and visit Carmarthenshire are safe and feel safer...

Carmarthenshire remains one of the safest areas in the UK. However, we must not become complacent and we need to continue to work together with partners to address problems identified by local communities.

# Llanelli Scarlets backing the Council-led campaign to tackle drink driving over Christmas!

Hooker Ken Owens and outside half Rhys Patchell joined Council Leader Cllr Emlyn Dole to launch the seasonal campaign at Parc y Scarlets



The road safety unit is focusing on raising awareness of the consequences of drink-driving using sporting analogies such as 'Give Drink-Driving the Red Card', 'Kick Drink-Driving into Touch', 'Blow the Whistle on Drink-Driving.'

**Partnership** working continues to be one of the most effective ways of addressing key areas of community safety, including substance misuse, counter-terrorism, anti-social behaviour and crime.

# **Progress during 2016/17**

- "We found a local authority committed to supporting children and **families to stay together whenever it** was safe to do so. Their approach to delivering family support services underpinned this commitment"
- Anti-social behaviour (ASB) has increased slightly over the year. Because of the complexities and large number of variables in society that contribute to ASB, it is difficult to give a reason as to why this might be. However, anti-social behaviour in Carmarthenshire, as the rest of Dyfed-Powys, very much follows a seasonal pattern. The Council, Police and other partners work very closely in dealing with reported ASB in order to tackle concerns effectivel
- The number **killed and seriously injured on roads** in Carmarthenshire during 2016/17 was 102, this is the same number as in 2015/16. We along with the Welsh Government are committed to improving road safety and reducing the number of people killed and seriously injured on our roads. We are working to improve road safety to deliver the targets set out in the Wales Government Road Safety Framework
- The 'Signs of Safety' practice has been implemented since June 2016, and we have seen a significant decline in the number of children on the child protection register (still living with their family with a safeguarding plan in place). The approach has simplified and enhanced the direct work undertaken, so that families are clearer on what is happening. Feedback has been positive as families find it more engaging and participative and focus is on the family plans and involvement of the child at the centre of the concern
- There were **629 alcohol related violence incidents in Carmarthenshire last year** (just one less incident than the previous year). Partnership working continues to tackle the problem

#### **Expected Outcomes** (as identified in Corporate Strategy)



Mid and West Wales Safeguarding Board's new website was launched 14th November 2016 Road casualties per annum



102

killed and seriously injured during 2016/17

The same number as in 2015/16

5.7% increase in recorded crime



2015/16 2016/17 =8,160 = 8,624 ANTI-SOCIAL BEHAVIOUR

Incidents

up

**15.2**%



# Outcome: Carmarthenshire's communities and environment are sustainable

Carmarthenshire is known for its diverse communities and wonderful natural environment and we want to ensure that we develop sustainably so that everyone in the county is able to enjoy a better quality of life now and for generations to come.

### **Cycle Path Network**

Ambitious plans to provide a cycle path between Carmarthen and Llandeilo have stepped up a gear thanks to a £581k grant.



The grant will go towards the early design stages of the scheme, which will help to make Carmarthenshire the cycling capital of Wales.

The project – which will cost in the region of £5 to £7million - is predicted to generate between £860,000 and £2million in the local economy every year.

It will also give people a sustainable and healthy travel option, linking with villages between the two main towns.

# **Progress during 2016/17**



The Capital investment in highways has delivered 38 highway schemes

In 2016/17 all planned cycleway schemes have been successfully completed, seeing the completion of the Llangennech to Dafen cycle paths, with additional funding allocated by the Welsh Government allowing an extension along Llethri Road towards Swiss Valley. Towy Valley Path has seen completion of a 1km section in Abergwili in 2016/17



The percentage of principal (A) roads, non-principal (B) roads and non-principal (C) roads that are in overall poor condition have improved from 10.7% in 2015/16 to 9.2% in 2016/17

Minor C class roads in poor condition have improved from 13.7% the previous year to 11.6% this year

We have supported 213 residents by giving them digital inclusion skills which is allowing them to return to, or enter into employment or training and as recently published in the National Survey for Wales, in the last 2 years household Internet access in Carmarthenshire has improved from 76% to 83% - (placed 15th in Wales)

The Council continues to invest in solar photovoltaic (PV) systems on its non-domestic buildings, and has more than **doubled capacity** through adding a further 633 Kilowatt Peak (kWp) in 2016/17

Built 5.5Km of cycle ways in 2016/17

## **Expected Outcomes** (as identified in Corporate Strategy)



Increased rates of recycling

66.26%

(63.52% the previous year)

Improved digital access

7% increase in household internet access and we have supported

residents with digital skills



Improved transport links

Resurfaced kilometres

of highway

Use of renewable energy has more than doubled

from 280,700 kWh to 670,400 kWh





More Information - Annual Report 2017/18

# Outcome: Carmarthenshire has a stronger and more prosperous economy..

Providing secure well paid jobs and training opportunities for local people is central to everything we are seeking to achieve. In the past, too many young people have been forced to leave Carmarthenshire to get jobs. Working across all sectors – public, voluntary and private – we want to increase prosperity for everyone in the county.

#### **Swansea Bay City Deal**

One of the most significant events in the modern history of our Council occurred in March for the signing of a City Deal for the Swansea Bay City Region.

It is a deal that gives our citizens a reason to believe in a brighter, more prosperous future, our youngsters a reason to come home from their studies knowing there will be opportunities and quality jobs and our businesses the confidence to invest in a region that is regenerating inwardly and looking out to a global market with new ideas and innovation across so many sectors.

There are three specific projects for Carmarthenshire – a Wellness and Life Science Village in Llanelli; a creative industry project at Yr Egin in Carmarthen; and a skills and talent initiative which will support skills development for all 11 projects.



Prime Minister Theresa May, Wales' First Minister Carwyn Jones, the Secretary of State for Wales Alan Cairns and the Leaders of Carmarthenshire, Swansea, Neath Port Talbot and Pembrokeshire County Councils met at the Liberty Stadium for the signing of the City Deal

#### WHAT THE CITY DEAL MEANS...





£1.3bn over 15 years Total value

£673m
Private Sector
Support

£241m
Welsh and UK
Government

Nearly 10,000 New jobs created £360m

Local authority borrowings

BARGEN DDINESIG

Bae Abertawe

Swansea Bav

£1.8bn Gross Value Added boost

# **Progress during 2016/17**

- Through support from our Business Account Management function together with funding options, we were able to create 253.5 jobs, safeguard 192.5 jobs, accommodate 28 jobs, place 1,598 into volunteering, 344 into jobs and 3,127 into training
- Supported the creation of 33 new enterprises and secured over £23.5M in investment/funding
- We launched two development fund schemes during the summer
  - 1) the £2M Carmarthenshire Rural Enterprise Fund Scheme had several formal offers of grant totalling over £475k and construction commenced on a number of those projects, with full commitment on a further 23
  - 2) the £3M Transformation Commercial Property Development Fund Scheme had six applicants invited to proceed to detailed application stage
- We have developed a Tackling Poverty Policy statement and Advisory Panel to oversee the Tackling Poverty Action Plan, which outlines our overarching approach to tackling poverty through key tackling poverty programmes and initiatives
- We have been working with rural communities through our LEADER programme to identify innovative ways to address rural poverty and a number of projects have been approved

**Expected Outcomes** (as identified in Corporate Strategy)

# **Employment Up by nearly 5%**

(increased from 69.1% to 74%)





Out of work benefits have reduced to 11.4%

of working age population (down from 11.8% in 2015)

# Gross weekly pay up by 6.2% (from £464.8 to £495.5) 9% increase on people achieving NVQ level 4+

(increased from 34,200 to 37,600 people)





More Information - Annual Report 2017/18

# You Said, We Did...

We have provided some examples of the positive changes we have made after hearing from citizen feedback in our 'You Said.....We Did....' Campaign



# You said...

# We did...

#### **Building a Better Council**



You wanted us to provide more Welsh speaking registered childminders within the County.

We have increased the number of Welsh speaking registered childminders from 29 to 55 and increased the number of Welsh medium childcare places available within the county from 160 places to 295 places. We will continue to recruit, support and train new Welsh speaking childminders in targeted areas of current unmet need.

#### Learning



You wanted us to raise the performance of more disadvantaged learners (e-FSM)
(FSM – Free School Meals)

We have worked in close partnership with our schools to achieve the highest outcomes for eFSM learners at the Level 2+ (41.5%)

#### **Economy**



You wanted more employment support, relevant training and jobs.

We have successfully attracted funding from the Welsh European Funding Office to re-establish the Workways+ Project. The project will engage with 766 participants up until November 2018, with the aim of supporting 22% into employment.

# Appendices

#### APPENDIX A

The following are results of the 2016/17 National Survey for Wales available at local authority level, but not all of these are attributable to the Councils performance.

Where the same question was asked in the previous survey (2014/15), the table below shows whether we have improved our performance and our rank position.

	Questions asked in the 2016/17		result im 14/15 to 2	proved from 2016/17	22 <sup>nd</sup>	21 <sup>st</sup>	20 <sup>th</sup>	19 <sup>th</sup>	18 <sup>th</sup>	17 <sup>th</sup>	16 <sup>th</sup>	15 <sup>th</sup>	14 <sup>th</sup>	13 <sup>th</sup>	12 <sup>th</sup>	11 <sup>th</sup>	10 <sup>th</sup>	9 <sup>th</sup>	8 <sup>th</sup>	7 <sup>th</sup>	6 <sup>th</sup>	5 <sup>th</sup>	4 <sup>th</sup>	3 <sup>rd</sup>	2 <sup>nd</sup>	1 <sup>st</sup>
	National Survey for Wales and available at Local Authority level	2014/15 survey result			• 4	W	orst			start	from	our 2	014/1	15 po	sition		•		to ou	ır 201	6/17	<b>B</b> positi		Resul	ts	
1	Whether agree council provides high quality services	58	51	Ψ	24														<b>+</b>							61
2	Whether agree council lets people know how it is performing	42	35	Ψ	21													<b>+</b>		-						48
3	Whether agree council does all it can to improve the area	37	36	Ψ	24											<b>+</b>	-									53
4	Whether feel can <b>influence decisions</b> affecting the area	21	19	Ψ	12									<b>←</b>				-								28
5	Whether contacted councillor in the last year	15	16	<b>↑</b>	10										<b>←</b>							•				24
6	Of those that had contacted their councillor - Whether understand what councillor does	63	48	Ψ./	40					<b>+</b>					•											77
7	Of those that had contacted their councillor - Whether councillor works closely with local community	59	44	•	37									<b>+</b>			•									72
8	Satisfaction with child's primary school	not available	93	Not applicable	81																	on the second				99
9	Satisfaction with <b>education</b> system (All aspects of the education system) (Score 1-10 worst - best)	6.6	6.0	Ψ\	5.7			<b>4</b>						•												6.5
10	People feeling safe (at home, walking in the local area, and travelling)	not available	79	Not applicable	57																					91
11	Have a sense of community	not available	48	Not applicable	37																					67
12	Belonging to local area	84	70	¥	63							<b>4</b>					•									82
13	People in area from different backgrounds get on	87	68	Ψ	62						<del>&lt;</del>												•			87

#### **APPENDIX A**

	Questions asked in the 2016/17		result im 14/15 to 2	proved from 2016/17	22 <sup>n</sup>	<sup>d</sup> 21	st 20 <sup>tl</sup>	19 <sup>th</sup>	18 <sup>th</sup>	17 <sup>th</sup>	16 <sup>th</sup>	15 <sup>th</sup>	14 <sup>th</sup>	13 <sup>th</sup>	12 <sup>th</sup>	11 <sup>th</sup>	<b>10</b> <sup>th</sup>	9 <sup>th</sup>	8 <sup>th</sup>	7 <sup>th</sup>	6 <sup>th</sup>	5 <sup>th</sup>	4 <sup>th</sup>	3 <sup>rd</sup>	2 <sup>nd</sup>	1 <sup>st</sup>
	National Survey for Wales and available at Local Authority level	2014/15 survey result	2016/17 survey result	Improved ↑ Standstill ← → Declined ↓	<b>*</b>		Worst		rows :	start <sup>·</sup>	from	our 2	014/1	15 po:	sition	•	•		to o	ur 201	6/17	<b>B</b> positi		Resul	ts	
14	People in area treat each other with respect	83	72	Ψ	56										<b>4</b>				•							87
15	Household in material deprivation	17	15	<b>↑</b>	21								<b>+</b>	•												11
16	Keeping up with all bills and commitments without any difficulties (non pensioner)	not available	51	Not applicable	47																					76
17	Keeping up with all bills and commitments without any difficulties (pensioner)	not available	75	Not applicable	75																					91
18	Whether household has internet access	76	83	<b>↑</b>	77							<b>(</b>	•													89
19	Participating in any <b>activity excluding</b> walking	not available	55	Not applicable	39																					60
20	Participating in any indoor game or activity	not available	38	Not applicable	25																					47
21	Participating in any outdoor game or activity	not available	30	Not applicable	19																					33
22	Participating in any <b>outdoor pursuit</b>	not available	54	Not applicable	25		1																			54
23	Participating in any sport	not available	66	Not applicable	45																					70
24	Agree there's a good <b>Social Care Service</b> available in the area (elderly, children, disabled and carers)	53	56	<b>↑</b>	44							<b>←</b>														68
25	Yes can speak Welsh	not available	40	Not applicable	9																					75

The table below shows the following information on measures that all 22 councils in Wales have to collect:-

- Our 2016/17 result and whether it has improved on our 2015/16 result
  - Our quartile (star rating) compared to other Council's in Wales
- Our Rank position for 2016/17 compared to our Rank position for 2015/16

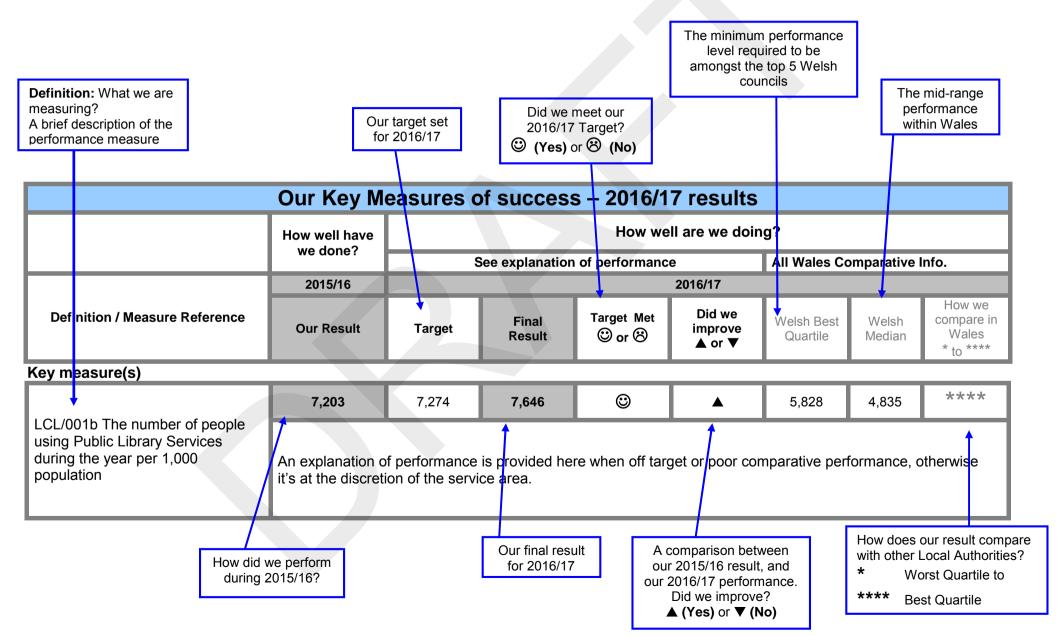
	• Oui F	laiin p	JUSILIUII I	01 20 10/1/ 0	onipared to our Rank position for 2015/16
	The measures with the discoult		result improved 5/16 to 2016/17	How good is our 2016/17 result?	22 <sup>nd</sup> 21 <sup>st</sup> 20 <sup>th</sup> 19 <sup>th</sup> 18 <sup>th</sup> 17 <sup>th</sup> 16 <sup>th</sup> 15 <sup>th</sup> 14 <sup>th</sup> 13 <sup>th</sup> 12 <sup>th</sup> 11 <sup>th</sup> 10 <sup>th</sup> 9 <sup>th</sup> 8 <sup>th</sup> 7 <sup>th</sup> 6 <sup>th</sup> 5 <sup>th</sup> 4 <sup>th</sup> 3 <sup>rd</sup> 2 <sup>nd</sup> 1 <sup>st</sup>
	The measures published by all councils in Wales	Our 2016/17	Improved ↑ Standstill ←→	<ul><li>★ = Bottom (Worst)</li><li>★ ★ = Bottom to Middle</li></ul>	Worst results Best Results
		result	Declined $\Psi$	<b>★★★</b> = Middle to top <b>★★★</b> = <b>Top (Best</b> )	Arrows start from our 2015/16 position to our 2016/17 position
	Building a Better Council				
1	Number days lost due to sickness absence. (CHR/002)	10.8	Ψ	**	
	People in Carmarthenshire are healthier				
2	Visits to Sport & Leisure facilities per 1000 population (LCS/002ь)	8,289	<b>↑</b>	**	
3	% Food premises broadly compliant with standards (PPN/009)	97.50	<b>^</b>	***	
4	Days taken to deliver a Disabled Facilities Grant (PSR/002)	167	<b>↑</b>	***	
5	Delayed transfer of Care (sca/001)	2.30	not comparable with previous year	To follow	
6	% new affordable housing units/all new housing units (PLA/006b)	34	•	**	
7	% Private sector dwellings returned to occupation (PSR/004)	6.53	•	***	
	People in Carmarthenshire fulfil their learning	g poten	tial		
8	% Pupils achieving Key Stage2 Teacher Assessment (EDU/003)	89.0	•	***	
9	% Pupils achieving Key Stage3 Teacher Assessment (EDU/004)	86.3	<b>+</b>	**	
10	Average point score in external qualifications (EDU/011)	596.0#	<b>1</b>	***	
11	% Achieved the Level 2 threshold (EDU/017)	65.1#	<b>1</b>	***	
12	Number of visits to Public Libraries per 1,000 population (LCL/001b)	7,646	<b>^</b>	***	

**APPENDIX B** 

				Al	PEN	גוטו	(B																		
	The magazines muhlished by all		result improved 15/16 to 2016/17	How good is our 2016/17 result?	22 <sup>nd</sup> 2	21 <sup>st</sup>	20 <sup>th</sup>	19 <sup>th</sup>	18 <sup>th</sup>	17 <sup>th</sup>	16 <sup>th</sup>	15 <sup>th</sup>	14 <sup>th</sup>	13 <sup>th</sup>	12 <sup>th</sup>	11 <sup>th</sup>	10 <sup>th</sup>	9 <sup>th</sup>	8 <sup>th</sup> 7	,th	6 <sup>th</sup>	5 <sup>th</sup> 4	i <sup>th</sup> 3 <sup>rd</sup>	2 <sup>nd</sup>	1 <sup>st</sup>
	The measures published by all councils in Wales	Our 2016/17 result	Improved ↑ Standstill ← → Declined ↓	<ul> <li>★ = Bottom (Worst)</li> <li>★ ★ = Bottom to Middle</li> <li>★ ★ = Middle to top</li> <li>★ ★ ★ = Top (Best)</li> </ul>	<b>≥</b> ↓ ↓	orsi		ows	sta	rt fro	om o	our :	201	5/16	pos	sitio	1	to	our 2	201	6/17			esult	s
13	% Pupils leaving with no qualification (EDU/002i)	0.2	•	**									4												
14	% Pupils in care leaving with no qualification (EDU/002ii)	0.0	<b>←→</b>	***																					same joint
<b>15</b>	% Pupil attendance in primary schools (EDU/016a)	94.8	Ψ	**										4						4					
<b>16</b>	% Pupil attendance in secondary schools (EDU016b)	94.5	<b>↑</b>	***														•							
17	% Of statements submitted < 26 weeks incl exceptions (EDU/015a)	43.9	<b>^</b>	*		4																			
18	% Of statements submitted < 26 weeks excl exceptions (EDU015b)	71.4	•	*	4		•																		
19	% achieving Welsh (first language) Key Stage 3 (EDU/006ii)	42.2	•	***																		sc	me		
	People who live, work and visit Carmarthenshire ar	e safe and	d feel safer																						
20	% Looked-after children changing school (scc/002)	3.4	<b>1</b>	To follow																					
21	% Children in care with 3 or more placements in the year (scc/004)	11.17	not comparable with previous year	To follow																					
	Carmarthenshire's communities and environment a	are sustai	nable								•												·		
22	% Change in average Display Energy Certificate score (CAM/037)	-0.3	Ψ.	**		V						+													
23	% Highways inspected for high/acceptable standard (sts/005b)	98.6	Ψ	***																	4				
24	% Municipal wastes sent to landfill (WMT/004b)	4.73	•	**											4										-
<b>25</b>	% Municipal waste reused, recycled or composted (wмт/юозь)	66.23	<b>1</b>	***																		+			
26	% Reported fly tipping cleared in 5 working days (\$75/006)	85.92	Ψ	*		9	same																		
27	0/ Adulta and CO . with a consection on the val	81.4	•	**							4	•													
28	% (A) (B) & (C) roads that are in poor condition (THS/012)	9.2	•	*				•		<b>&gt;</b>															
	# M 40 0 44	\\/ -   -  -	0				\ <u>'</u>				la elecc		de Statue			.1 . ().	()		-11	/E01	FA (0)	anda Santa			

# Measures 10 & 11 - Our results are the same as the Welsh Government publication which is based on school Year 11 cohort and includes children educated other than at school (EOTAS) which is not truly comparable with the previous year. This differs to the Local Government Data Unit publication of data on 13th September 2017 based on the 'pupils aged 15 at the start of the school year' cohort and excludes children educated other than at school (EOTAS) or Independent schools which can be compared with the previous year but still shows an improved results for Carmarthenshire with 590.6 and 64.5% respectively.

The following tables provide detailed measure by measure profiles for performance measures that are measured by all Councils in Wales



				How v	vell are we	doing?			
	How well have we done?	poor cor	nparative pe	rmance when formance. Otherston of the se	herwise a	All Wa	les Compar	ative Info.	
	2015/16				2016/17				
Definition / Measure Reference	Our Result	Target	Final Result	Target Met ☺ or ☻	Did we improve ▲ or ▼	Welsh Best Quartile	Welsh Median	How we compare in Wales * to ****	Improvement Plan Theme
	10.1 days	9.6 days	10.8 days	8	▼	9.7 days	10.4 days	**	
CHR/002 The number of working days/ shifts per full time equivalent (FTE) local authority employee lost due to sickness absence.	last year. Ther to over a quart problems which Human Resource going attendar attend the Prinavailable. The in-house sussessments in health condition A new framew by the People is also hoped to Due to various highest average Waste & Environment Transition Serfigures include	ter continues to the total ter of the total ter of the total the has also incress are workness and Sections and included the total terms and included the total terms and included the total terms are number of conment servivice at 18.8 de long term siet terms in the total terms are total terms.	o be an increal sick days (26 creased from king with the Hent briefing sondary Head ress is being hase for conceles home and lance manage Executive Boardal targets was structural chaickness days ces at 20.6 days and Chiefokness cases	5%). The secon 15% to 18%. Heads of Servicessions at Dep Teacher meeting highlighted and rn, this covers work related sement has been hard Member, until be introduced anges it is difficult within services ays, Communities Executives — In of which are been services are services.	due to stress and highest cause to develop partmental Maings to discuss managers are bereavement, tress absence in developed wising the data d. Cult to compainareas during es Departmer information Te	mental healt se of sicknes olans for impragement Teasickness per encouraged anxiety depression at the least the leas	ch and fatigues is Musculo ovement, this am meetings formance and to undertake essions and Attendance Head of Servion year but to Environment Complex Need 17.5 days. So process.	e which equates -skeletal s includes on- s. We also id the support e individual other mental Forum chaired vice to attend. It the three Department - eds and	Building a Better Council
LCS/002 The number of visits to local	6,905	7,251	8,289	<u> </u>		9,056	8,374	**	
authority sport and leisure centres during the year where the visitor will be participating in physical activity, per 1,000 population	to a net increa	se of circa 55 due to enhan	5,000 attendar ced data colle	nces we directly ection methods.	/ 'manage', plu Given the dis	us an addition ruption period	al 220,000 a	ittendances	People in Carmarthenshire ar Healthier
PPN/009 The percentage of food establishments which are 'broadly compliant' with food hygiene standards	94.98%	93.00%	97.50%	©	<b>A</b>	96.52%	95.04%	****	People in Carmarthenshire an Healthier

Page 27 of 33

2

3

		2015/16				2016/17								
	Definition / Measure Reference	Our Result	Target	Final Result	Target Met ☺ or ☻	Did we improve ▲ or ▼	Welsh Best Quartile	Welsh Median	How we compare in Wales * to ****	Improvement Plan Theme				
4	<b>PSR/002</b> The average number of calendar days taken to deliver a Disabled Facilities Grant	232 days	220 days	167 days	©	•	190 days	235 days	****	People in Carmarthenshire are Healthier				
		New measure	2.40	2.30	<b>©</b>	New measure	to follow	to follow						
5	<b>SCA/001</b> The rate of delayed transfers of care for social care reasons per 1,000 population aged 75 or over	This result is d Care Act guida Denominator - while waiting fo	ince states the population a	nat the numera ged 75+). The	tor should only e rate of 2.30 e	/ include adult	ts aged 75+ (n	now mirrors t	he	People in Carmarthenshire are Healthier				
		8%	30%	34%	©	•	50%	38%	**					
6	<b>PLA/006b</b> The number of additional affordable housing units provided during the year as a percentage of all additional housing units provided during the year.	The denomina does not only on Council (NHBC) There has bee reduction in the increase on the	the numerator is data from the affordable Housing data collection return for the year ending 31 March 2016. The denominator is data from the Newbuild data collection return for the year ending 31 March 2016 which the send only cover data from Local Authority Building Control (LABC) but also National House-Building Douncil (NHBC) and other Authorised Inspectors. The previous in the number of affordable housing units provided during 15/16 and a duction in the total number of units provided during that year and therefore shows a substantial percentage crease on the previous year. This result does differ from the Councils other Affordable Housing return as this stall does not include the affordable homes provided through social lettings.											
7	<b>PSR/004</b> % of private sector dwellings that had been vacant for more than 6 months at 1 April that were returned to occupation during the year through direct action by the local authority.	5.73%	6.00%	6.53%	<b>©</b>	<b>A</b>	11.77%	6.41%	***	People in Carmarthenshire are Healthier				
	EDU/003 % of pupils assessed at the	88.2%	88.7%	89.0%	<b>©</b>	<b>A</b>	89.9%	88.9%	***	People in				
8		The result continues to improve year on year and it the Authority's best result to date. The School Improvement  Team will continue to support and challenge all schools with regard to increased outcomes at the end of the												
	EDU/004 % of pupils assessed at the	85.1%	85.6%	86.3%	©	<b>A</b>	88.2%	86.5%	**	Poonlo in				
9	ldatarminad by Lacabar Accasament	Team will cont	inue to suppo lational arran	ort and challen	ge all schools upport accurac	with regard to	increased ou	tcomes at th	ol Improvement le end of the plemented and	People in Carmarthenshire fulfil their learning potential				

		2015/16				2016/17				
	Definition / Measure Reference	Our Result	Target	Final Result	Target Met ☺ or ☹	Did we improve ▲ or ▼	Welsh Best Quartile	Welsh Median	How we compare in Wales * to ****	Improvement Plan Theme
		580.3	581.0	596.0	©	<b>A</b>	555.6	534.5	****	
10	local authority	This result con to an increase through Region The School Im throughout the	in rigour of tr nal Working). provement te	acking and cheam will contin	ue to challenge	e Local Author e and support	ity and ERW	Consortium of the consortion of the consortion of the construction of the consortion	(Education	People in Carmarthenshire fulfil their learning potential
		61.1%	61.6%	65.1%	<b>©</b>	<b>A</b>	65.0%	60.1%	****	
11	<b>EDU/017</b> % of pupils aged 15 achieving 5 GCSEs at grades A*-C, or equivalent, including English or Welsh first language and Maths	Challenge, sup	oport and inte th senior lead eatly to this su nonitor perfor	rvention strate ers in schools uccess. The S	(including targ chool Improve	nted by the Sc geting specific ment team wil	hool Improver departmental I continue to c	ment Team v performanc hallenge and	vorking in e) have d support	People in Carmarthenshire fulfil their learning potential
	1 OL (004) T	7,203	7,274	7,646	<b>©</b>	<b>A</b>	5,828	4,835	****	People in
12	<b>LCL/001b</b> The number of people using Public Library Services during the year per 1,000 population	Due to increas online digital re Constant prom services aims	esources proviotion and ma	vided by the like it was the like the like in the like	orary service. corporate web	site and a cor				Carmarthenshire fulfil their learning potential
		0.0%	0.0%	0.2%	8	•	0.0%	0.1%	**	
	<b>EDU/002i</b> % of All pupils (including those in local authority care) in any local authority maintained school, aged 15 as at the preceding 31 August who leave compulsory education, training or work based learning without an approved external qualification.	This measure compulsory ed Vulnerability As Childcare team externally reco	lucation withous sessment Property as. However, gnised qualifiting is to alway	out a qualification of the control o	eived additional ensitive situation ee young people pupils leave fu	vere targeted a support from ons, the three le are currently time educat	for additional in their School, pupils did not y being suppo ion with appro	interventions Educational achieve a ported by the Numeriate qualifi	via the Welfare and ass in an	People in Carmarthenshire fulfil their learning potential
14	<b>EDU/002ii</b> % of pupils in local authority care, in any local authority maintained school, aged 15 as at the preceding 31 August who leave compulsory education, training or work based learning without an approved external qualification.	0.0%	0.0%	0.0% Page 2	<b>☺</b> <del>9 of 33</del>	At maximum result	0.0%	0.0%	****	People in Carmarthenshire fulfil their learning potential

		2015/16				2016/17				
	Definition / Measure Reference	Our Result	Target	Final Result	Target Met ☺ or ☻	Did we improve ▲ or ▼	Welsh Best Quartile	Welsh Median	How we compare in Wales * to ****	Improvement Plan Theme
		95.2%	95.4%	94.8%	8	•	95.3%	94.9%	**	
15	<b>EDU/016a</b> % of pupil attendance in primary schools	Despite continus chools during from 5th place Analysis shows agreed family I schools. We w	2015/16 aca to 13th place s that we had holiday. Conti	demic year. 1 e. a 0.1% increa inued improve	The All Wales of the Al	comparative d was due to p cought through	ata shows that upil illness and in increased su	t we have m d a 0.3% inc apport and cl	rease in nallenge of	People in Carmarthenshire fulfil their learning potential
		94.2%	94.4%	94.5%	©	<b>A</b>	94.5%	94.3%	***	
16	<b>EDU/016b</b> % of pupil attendance in secondary schools	comparative ra average of 94. Authority is 11t Restructuring o	anking shows 2%. Our expe th, which we l of the Educat and regular o	us in 8th placected ranking, have exceed being Welfare Sedata monitorin	based on the one of th	mprovement of the second of th	on last year (9 ree School M ment from He sisted in impro	th) and above eal pupils per adteachers oving attenda	e the Welsh er Local	People in Carmarthenshire fulfil their learning potential
		34.8%	40.0%	43.9%	<b>©</b>	<b>A</b>	99.1%	84.5%	*	
17	EDU/015a % of final statements of special educational need issued within 26 weeks including exceptions	Results again of problems with assessments a priorities on the Following a resorder to address	retaining pae and further de eir resources structuring wi	diatricians and elays in typing thin the Local	d administrative of reports after Health Board it	e staff, leading medicals are	to delays in a completed. He	receiving me lealth report h the new m	dical having other anagers in	People in Carmarthenshire fulfil their learning potential
		80.0%	90.0%	71.4%	8	▼	100.0%	100.0%	*	
18		appropriate pro	es. They were ovision for the and Child Ps some of these arget so that the eceiving an in-	e also predome child. Sychologist Se cases and it he best outcorflux of request	rvice kept the A was agreed the me for the child is for statutory	where there we Additional Lea at the quality of was achieve assessments	ere challenges rning Needs S of the process d. from parents,	s in resolving Service infor was more in	med of the mportant than	People in Carmarthenshire fulfil their learning potential

		2015/16				2016/17	<u> </u>			
	Definition / Measure Reference	Our Result	Target	Final Result	Target Met ☺ or ☻	Did we improve ▲ or ▼	Welsh Best Quartile	Welsh Median	How we compare in Wales * to ****	Improvement Plan Theme
	EDU/006ii % of pupils assessed, in	43.2%	43.7%	42.2%	8	<b>V</b>	19.4%	12.9%	****	Decele in
19	schools maintained by the local authority, receiving a Teacher Assessment in Welsh (first language) at the end of Key Stage 3	Despite a cont academic year governors and Education Pro	The Local Apparents to er	outhority and S Thance progre	School Improve ession along the	ment Team c e Welsh contir	ontinue to wor nuum. Our on	k proactively	with schools,	People in Carmarthenshire fulfil their learning potential
20	SCC/002 % of children looked after at 31 March who have experienced one or more change of school, during a period or periods of being looked after, which were not due to transitional arrangements, in the 12 months to 31 March	3.9%	5.0%	3.4%	9	4	to follow	to follow		People who live, work and visit Carmarthenshire are safe and feel safer
21	SCC/004 % of children looked after on	New measure	13.5%	0.11	<b>©</b>	New measure	to follow	to follow		People who live, work and visit
	31 March who have had three or more placements during the year.	The definition to			ged from 2016/ and therefore of				re for a	Carmarthenshire are safe and feel safer
		7.2%	1.1%	-0.3%	8	▼	4.1%	3.1%	**	
22	<b>CAM/037</b> The percentage change in the average Display Energy Certificate (DEC) score within local authority public buildings over 1,000 square metres.	This result is reconsumption of and 2015/16. Whilst there is 2014/15 % charesult was inexalt result is a Spilman Street	ata from utilit a small nega ange result wa ritable. ttributable to i	y companies. Itive % change as classified a Individual build	Therefore this e (increase) in a coutstanding' dings not perfo	is the % chan the DEC scori at 7.2%; cons rming as well	ge in the DEC ng between 1 sequently, a d	C score betw 4/15 and 15/ ifference in t	een 2014/15 /16, the he year on year	Carmarthenshire's communities and environment are sustainable
23	STS/005b The percentage of highways and relevant land inspected of a high or acceptable standard of cleanliness	98.9%	92.0%	98.6%	٥	▼	98.6%	96.0%	***	Carmarthenshire's communities and environment are sustainable

		2015/16				2016/17					
	Definition / Measure Reference	Our Result	Target	Final Result	Target Met ☺ or ☻	Did we improve ▲ or ▼	Welsh Best Quartile	Welsh Median	How we compare in Wales * to ****	Improvement Plan Theme	
24		5.25%	10.00%	4.73%	0	•	2.37%	4.54%	**		
	<b>WMT/004b</b> % of municipal wastes sent to landfill	short period as	he Authority lities due to mage a contingend perturbed waste fro	has experience latters beyond by arrangement m landfill to E	ed problems was council contro nt. In addition nergy from Wa	rith the export I, meaning an many authoriti ste (EfW) to e	of Refuse De increase in reies in the last ensure they m	rived Fuel (R esidual waste year have av	DF) to to landfill for a	Carmarthenshire's communities and environment are sustainable	
25	WMT/009b % of municipal waste collected by local authorities and prepared for reuse and/or recycled, including source segregated biowastes that are composted or treated biologically in another way	63.52%	62.00%	66.23%	9	4	65.72%	64.89%	***	Carmarthenshire's communities and environment are sustainable	
		87.24%	98.63%	85.92%	8	•	98.22%	96.85%	*		
<b>26</b>		Difficulties have been experienced with this particular aspect of our cleansing service due to the temporary percentage of reported fly									
	<b>THS/007</b> The percentage of adults aged 60+ who hold a concessionary travel pass	80.6%	79.0%	81.4%	()	<b>A</b>	92.4%	85.5%	**	Carmarthenshire's communities and environment are sustainable	
		10.7%	9.5%	9.2%	0	<b>A</b>	5.3%	6.7%	*		
20	roads, non-principal (B) roads and non- principal (C) roads that are in overall poor condition	funding in rece A, B, and C cla	nt years can asses of road low the peak ion of the net evenue and lo	be seen to man network. The in 2012/13 at work that is clow levels of C.	figure of 9.2% 17.2%, showir assed as being apital highway	pact on improveshows an important and a reversal of in poor conditions and infrastructure	ving the comb provement from if the general ition. Following investment, C	ined overall m 10.7% last trend i.e. a d g the cessati carmarthensh	condition of our year and is ecrease in the on of LGBI, hire is likely to	Carmarthenshire's communities and environment are sustainable	

# For further information contact:



Regeneration and Policy, Chief Executive's Department County Hall Carmarthen Carmarthenshire SA31 1JP



Tel: 01267 224486

Email: performance@carmarthenshire.gov.uk



Visit the Council's website

http://www.carmarthenshire.gov.wales/home/council-democracy/consultation-performance/performance-management/



Follow us and add your comments on the Council's Facebook page



Follow this plan and add your Tweets on our Twitter page - #CarmsReport



Carmarthenshire County Council's Corporate Strategy 2015 - 2020 Our Annual Report 2016/17